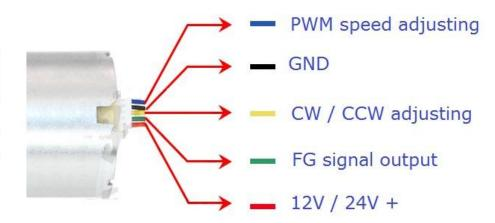
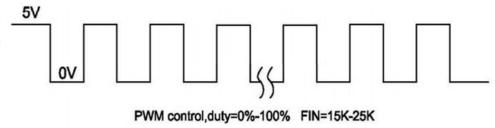
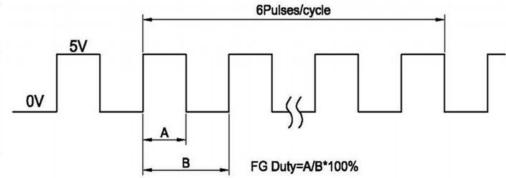
(MOTOR TERMINATIONS)

NO.	SINGNAL	1/0	SPECIFCATIONS	NOTE
1	Vm (red wire)	I/N	DC 12V / 24V	POWER
2	FG (green wire)			
	VOH	OUT	6.0V Max	Hall Signal Pulse Outputs
	VOL		0.5V Max	
	FG Singnal Current		2mA	
	pulse Outputs of Rotation		6Pulse/cycle	
3	CW/CCW Control (yellow wire)			
	Input voltage Rotaion	IN	0~5V	Highmotor CCW Lowmotor CW
	VIH		2.0V Min.or	
	VIL		0.5V Max	
4	GND	OUT	Power Ground	Power Ground
5	PWM Control (blue wire) 60K MAX Typical(15K-25K)			
	Input Voltage Range	IN	0~5v (15K-25K)	High-motor OFF Low-motor ON
	VIH		2.0V Min.or open	
	VIL		0.5V Max	



Block diagram:







DONGGUAN E-S MOTOR CO.,LTD

Precision Works, Professional Transmission

Tel: 86.135.3263.9595 | E-Mail: sales@e-smotor.com | www.e-smotor.com