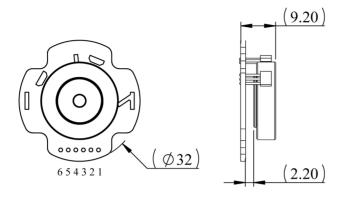
NE12 Magnetic Encoder Use Parameter



1	BLACK	Motor -		
2	RED	Motor +		
3	green	Ground		
4	brown	Channel B		
5	yellow	Channel A		
6	orange	Sensor Voltage+		

Note:

1.Leadwire:UL1007#24 6P long 195±10mm

2.Terminal:JST SPH-002T-P0.5L Equivalent

3. Housing: JST PHR-6 Equivalent

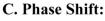
(unit:mm)

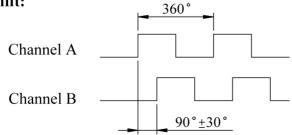
A. Operating Range:

	Symbol	Min	Тур	Max	Units
Operating Temperature Range	Та	-40	~	125	°C
Storage Temperature Range	Ts	-65	~	150	°C
Operating Voltage Range	Vcc	2.4	~	26	V

B. Electrical Characteristics: (at 12V,at+25°C)

Characteristic	Symbol	Test Conditions	Тур	Max	Units
Output Saturation Voltage	Vout	Ic=10mA B>Bop	0.2	0.6	V
Output Leakage Current	Ileakage	B <brp< td=""><td>< 0.1</td><td>10</td><td>uA</td></brp<>	< 0.1	10	uA
Supply Current	Isupply	Output Open	2.0	5	mA
Output Rise Time	Tr	RL=2K Ohm CL=20Pf	1.0	10	us
Output Falling Time	Tf	RL=2K Ohm CL=20 Pf	0.3	1.5	us





D. Note:

- 1. The output signal is open collector structure.
- 2. The NE12 Encoder is build in 24 poles magnet.