
makeblock

codey rocky

Quick Start Guide

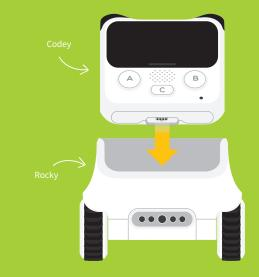


Let's go on a journey of programming!



Assemble Your Codey Rocky

Rocky should work with Codey to be combined as Codey Rocky.



2 Power on Press the power

0в C

★ Please charge for Codey if you can not start it.

Software Download Codey Rocky is a programmabl

Codey Rocky is a programmable robot that is playable and educational. It supports mBlock 5 and the Makeblock app.

Makeblock App

Quick start by using the Makeblock app.

Search "Makeblock" in App Store or Google Play to download the Makeblock app.



mBlock 5

Achieve more ideas by using mBlock.

Download the software for PC: http://www.mblock.cc/





Mobile (phone / pad)

Open the app and enable the Bluetooth of your device. Put your phone or pad close to Codey and it will be connected via Bluetooth automatically.





Use the Micro USB cable to connect Codey to your computer and open mBlock to use.



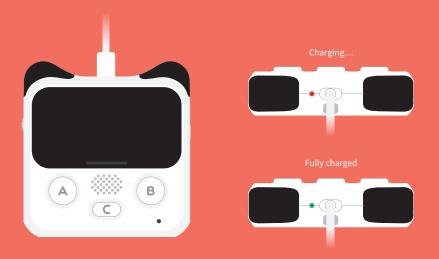
★ You can check Beginner's Guide under the menu of Help in the software





Charge

Connect Codey to your computer or power adapter via the Micro USB cable to charge for Codey.



For more product information and help, please visit the website.

Q http://www.makeblock.com/steam-kits/codey-rocky/

For more education resources, please follow the Education platform on our official website.

Q http://education.makeblock.com/

Product Name: Codey Rocky Programmable Educational Robot Product Model: MCR-K01-01 Address: 4th Floor, Building C3, Nanshan iPark, No.1001 Xueyuan Avenue Nanshan District, Shenzhen, Guangdong Province, 518057, China www.makeblock.com

WARNING CHOKING HAZARD

Small part. Not for children under 3 years. Children to use only under adult's supervision.

