

# **DE-SWADJ Adjustable Switching Voltage Regulator**

### **General Description**

The DE-SWADJ is designed to be the easiest possible way to utilize the benefits of switch-mode power when you need an unusual or easily changed voltage. The DE-SWADJ family is pin-compatible with the common 78XX family of linear voltage regulators, and can provide an output from 1.25v to 13v with no external circuitry required. It has integrated decoupling capacitors, so external capacitors are not generally necessary.

The DE-SWADJ operates over a wide input voltage range, from 3v to 30v, at up to one amp of continuous output current. Maximum power output is 10W. Efficiencies are up to 92% (Figure 2). Ripple is less than 2% of output.

The DE-SWADJ works on a breadboard, making it an ideal solution for prototyping and one-off circuits.

#### **Features**


Drop-in replacement for any of the LM78XX regulators

Outputs any voltage between 1.25v and 13v
Adjustment is by a 25-turn potentiometer, making
it easy to dial in exactly the right output
3 to 30V input voltage
Up to 10W output power
1A continuous output current<sup>2</sup>
Efficiency up to 92%
Integrated bypass capacitors
Integrated heat sink
Weighs only 5.5g

#### **Applications**

Battery powered applications
Robots
Battery charging and maintenance
Point of load voltage regulation
Any application needing a nonstandard voltage
Overclocking and over or under-volting standard
products for more performance or less power draw

Figure 1





# **Typical Performance Characteristics**

The device can be expected to perform as characterized within these parameters

Characteristic	Min	Typical	Max
Input voltage <sup>1</sup>	3V		30V
Output Voltage, Min		1.25v	
Output Voltage, Max	13v	14v	14.5v
Output Power			10W
Output Current (RMS) <sup>2</sup>	0A		1A
Pulsed Output Current (5 sec)			1.5A
Output Ripple	30mV	70mV	100mV
Efficiency (See Figure 2)	55%		92%
Transient response in load regulation (0-1A pulses, 1ms, Vp-p)		4%	
Power dissipation	100mW	800mW	1.2W
Power output in still air	0W		10W

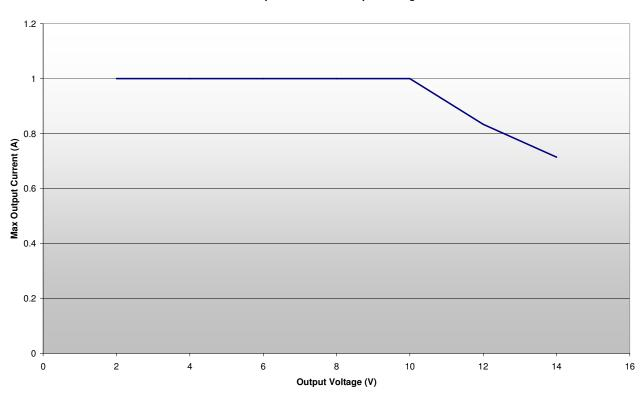
The sum of input and output voltages must not exceed 40v

### **Absolute Maximum ratings**

Operation beyond these parameters may permanently damage the device

Characteristic	Min	Max
Input voltage	0V	35v
Output Current	0A	1.5A
Power dissipation		1.5W
Ambient Temperature	-20C	70C

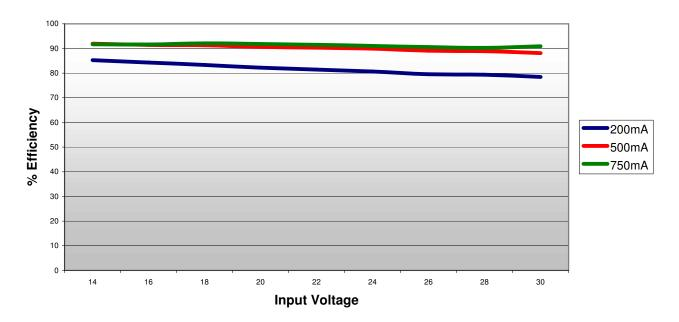
#### Max Output Current vs Output Voltage



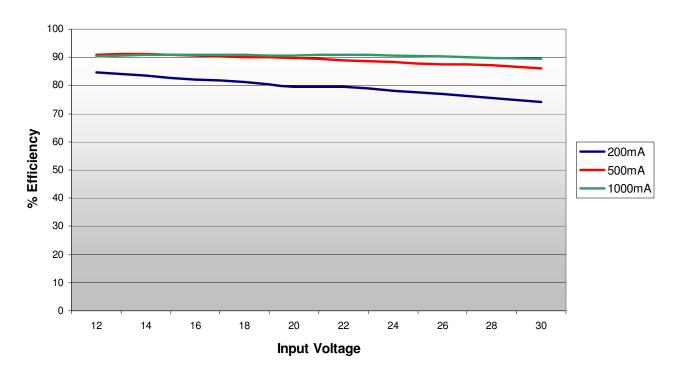
<sup>&</sup>lt;sup>2</sup> Limited at high voltages by the max power output – see graph below

Figure 2: Efficiency vs. Input Voltage

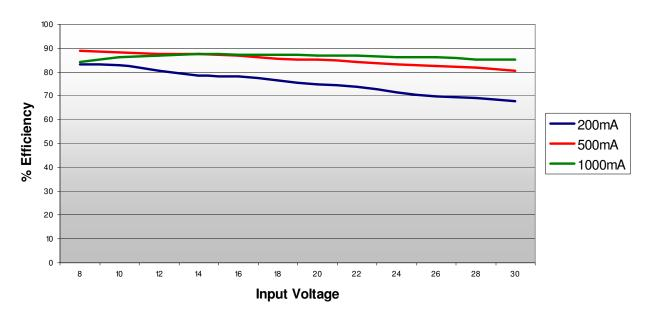
## 12V Output: Efficiency vs Input Voltage



### 9V Output: Efficiency vs Input Voltage



6V Output: Efficiency vs Input Voltage



3V Output: Efficiency vs Input Voltage

