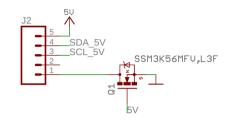
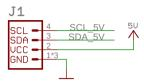
ICP-10125 Pressure Sensor Breakout (PIM586)

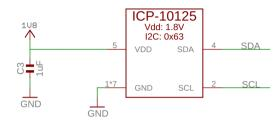
Pin header and reverse protection

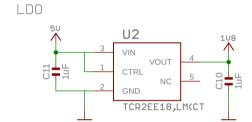


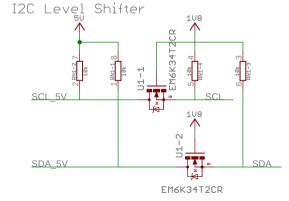
Qwiic / Stemma QT Connector

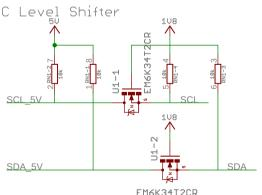


ICP-10125 Pressure Sensor









DATE GENERATED