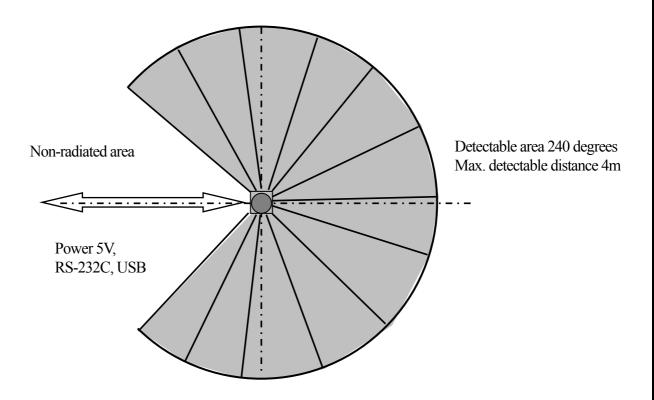
								Jul 22 1205
								Jul.22nd'05
		RA	NGE-FIN	DER T	YPE			
LASER SCANNER								
	URG-04LX							
	SPECIFICATIONS							
Symbol		Amended	reason		Pages	Date	Corrector	Amended No.
Approved by			Designed by	Title	Range-Finder Type Laser Scanner			
			MORI	Drawing	URG-04LX Specia			
				No.	(C-42-331	9A	1/5

1. General

URG-04LX is a range-finder type laser scanner. The light source of the sensor is infrared laser with wavelength 785nm. Scanning area is 270 degrees with 0.36 degrees/pitch and it can detect the distance and direction to the objects. Max. detectable distance is 4m(objects is white kent paper with 70mm×70mm) and the diameter of the laser beam is 40mm at 4m distance. URG-04LX is suitable for recognizing the environment around this sensor because it executes the distance data per each step as detected result.

It is not influenced so much against the color of objects or surface gloss and it makes stable measurement because phase-difference system with time of flight is applied as measuring principle. URG-04LX is designed with JISC8201-5-2 and IEC60947-5-2 standards as well as obstacle detecting sensor for the industrial use.



Note) The above figure shows the detectable area by detecting object with 70mm x 70mm. Max. detecting distance is changed depending on a kind of detecting objects.

2. Exemption clause

- * This sensor is not a safety instrument/tool.
- * This sensor is designed for indoor use only.
- * This sensor is not for use in military application
- * Read this specifications sheet before using.

3. Specifications

Products	Range-finder type laser scanner	
Model No.	URG-04LX	
Light source	Semiconductor laser λ=785nm, Laser safety class 1(IEC60825-1)	
Power source	5VDC, +/- 5%	
Current consumption	500mA or less(800mA just after putting power source in)	
Detectable distance and objects	0.02 to 4m, white kent paper with 70mm x 70mm*	
Accuracy	Refer to the attached sheet with products(Official 0.02 to 1m: +/- 10mm*, 1 to 4 1%* of distance)(Detecting object is white kent paper with 70mm x 70mm)	
Resolution	1mm	
Scanning angle	240 degrees	
Angle resolution	Approx. 0.36 degrees(360 degrees/1024 partition)	
Scanning time	100msec/scan	
Interface	RS-232C(19.2k, 57.6k, 115.2k, 500k, 750kbps), USB: Ver.2.0 FS mode(12Mbps)	
Ambient temperature/ humidity	-10 to +50 degrees C, 85%RH or less(Not condensing, not icing)	
Temperature in stored	-25 to +75 degrees C	
Disturbance light	10,000lux or less(sun light)	
Vibration resistance	10 to 55Hz, double amplitude 1.5mm, each 2 hour in X, Y and Z directions	
Violation resistance	55 to 200Hz, 98m/s ² , sweep 2 min., each 1 hour in X, Y and Z directions	
Impact resistance	196m/s ² , each 10 time in X, Y and Z directions	
Protective structure	IP64 for lens surface, IP40 for case	
Insulation resistance	10Mohm 500VDC megger	
Weight	Approx.160g	
Material	Polycarbonate	
External dimension	50mm(W)×50mm(D)×70mm(H), external dimension No.C-40-3362	
Mata XI Indonestandand age	1'4'	

Note) *Under standard condition

4. Quality reference value

4. Quality Telefence value				
Vibration resistance when operating	10 to 150Hz, 19. 6m/s ² , sweep 2 min., each 30 min. in X, Y and Z directions			
Impact resistance when operating	49m/s ² , each 10 time in X, Y and Z directions			
Turn angular velocity	360 deg/s			
Turn acceleration	$\pi/2 \text{ rad/s}^2$			
Life	5 years(It changes depending on operating condition)			
Sound level	25dB or less(at 300mm)			
FDA	This product complies with 21 CFR part 1040.10 and 1040.11, Registration No.0521258			

Title	Range-Finder Type Laser Scanner	Drawing	C-42-3319A	3/5
	URG-04LX Specifications	No.	C-42-3319A	

5. Interface

* CN1(8 pins)

	URG-04LX	Cable colors
1	NC	
2	NC	
3	OUTPUT(Synchronous output)	Black
4	GND(9-pin, D-sun connector 5 pins)	
5	RxD(9-pin, D-sun connector 3 pins)	
6	TxD(9-pin, D-sun connector 2 pins)	
7	0V	Blue
8	5VDC	Brown

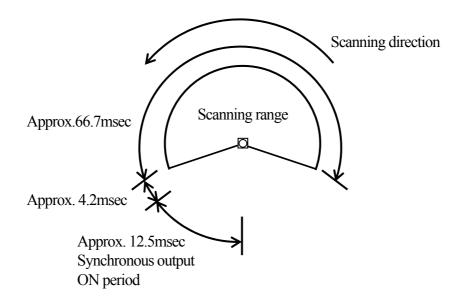
Note) GND for communication is short-circuited with 0V inside. Cable for power source including the connector for communication of D-sub 9-pin is attached.

* CN2 : USB-min(5-pin)

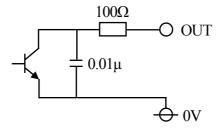
USB cable isn't attached. Use the cable that is adapted with the standard.

- * Refer to specifications No.C-42-3320 about communication protocol.
- * Synchronous output: This output is synchronized with scanning, 1 scan/1 pulse(approx. 12.5msec)

 Output timing against scanning is as follows:-



6. Output circuit



Rated transistor 50V, 30mA

7. Supplementary explanation * Power source is 5VDC. Be sure not to make a wrong wiring or to put high voltage on because it may be broken. * It isn't operated by USB bus-power. Use stable power source with 1.5A or more. * Numbers of scanning step is 683 steps max. Angle resolution is 360/1024. Scanning angle range is (638-1) 360/1024 degrees. * Scanning angle range and angle resolution can be specified from host. Refer to specifications No.C-42-3320 about communication protocol.

- * Scanning direction is counterclockwise from top view.
- * In case of baud rate with 500kbps on RS-232C connection, it may not communicate correctly because of wiring or compatibility with host.
- * USB driver uses CDC(Communication Device Class) as OS standard and is connected as software COM port and so it is possible to handle as well as COM port on application program of host. However, note that Plug & Play function doesn't provide.